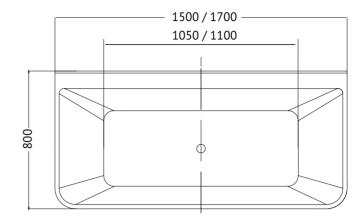
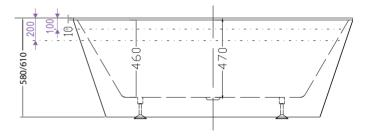
ARIA

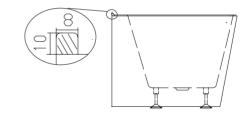




Freestanding Bath







ARIA BACK-TO-WALL FREESTANDING BATH

The Aria back-to-wall rectangular freestanding bath features gentle reclining back rests and offers the practicalities of a Tile Bead, so it can be integrated into a tiled wall if space is at a premium.

SIZE(I)x(w)x(h)

- AR1500W ~ 1500 x 800 x 610 (mm)
- AR1700W ~ 1700 x 500 x 580 (mm)

CAPACITY* & NET WEIGHT

- 1500mm ~ 182 litres 50.0 kg
- 1700mm ~ 201 litres 64.0 kg

*200mm below bath rim

KEY FEATURES

- Rectangle back-to-wall freestanding bath
- Tile bead (H10 x W8 (mm))
- Can be fitted into the wall or sit against the wall
- Manufactured from premium sanitary grade acrylic
- Made to AS/NZ Standard: 2023/1995
- High gloss white
- Can be checked into the wall or against the wall
- Plug and waste not included
- Centre waste

ACCESSORIES

Fiore Headrests

WARRANTY:

Ten year warranty Conditions apply please see website for details

